

WWW.RUIDOSO-NM.GOV

BUILDING GUIDE


SINGLE FAMILY DETACHED GARAGES & STORAGE BUILDINGS

HOW TO USE THIS GUIDE:

PROVIDE THE REQUIRED DOCUMENTS AND COMPLETE THE FOLLOWING.

- Complete this Building Guide, by filling in the blanks and indicating which construction details will be used.
- 2. <u>Provide a Plot Plan,</u> must be stamped by a licensed surveyor and 5 years or less old in the Village limits in most cases.
 - a. Show all buildings (proposed and existing) and sizes.
 - b. Show well and septic system with distances to structure and distance apart. (If applicable)
 - c. Streets and setbacks to all property lines
 - d. On new foundations, show drainage away from structure; provide 6" of slope for the first 10' away from structure. Control drainage to an approved location and provide erosion control prior to final approval.
 - e. List Flood Zone (show where, even if only on part of property)
- 3. **Provide on Floorplan**, windows, doors, rooms, etc.
- 4. <u>Include a Completed Permit Application</u>, the majority of permit applications are processed with little delay. The submitted documents will help determine if the project is in compliance with building safety codes, zoning ordinances, and other applicable laws.

NAME:	
ADDRESS:	
PHONE NUMBER:	
PERMIT NUMBER:	
DATE:	



Single Family Residential One Story

Detached Garage

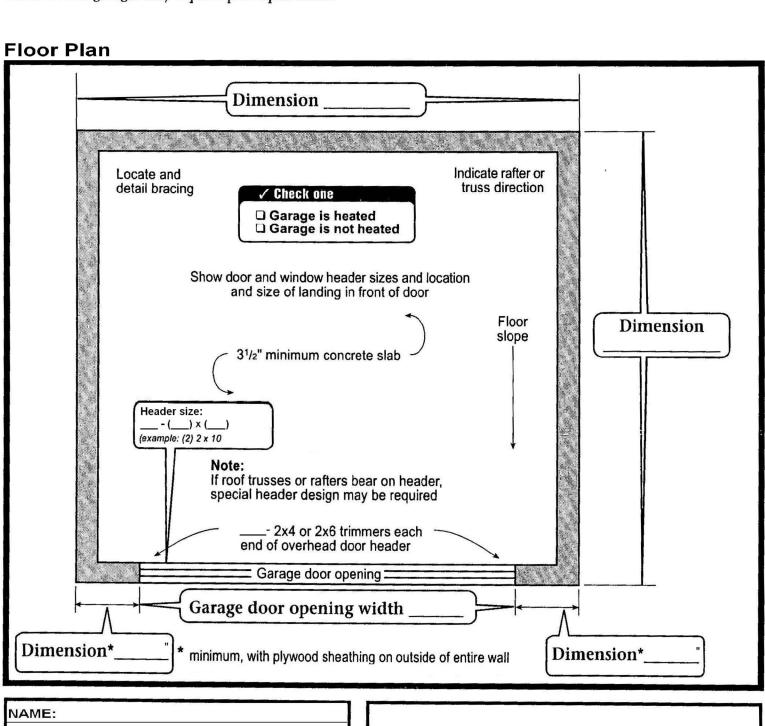
Directions

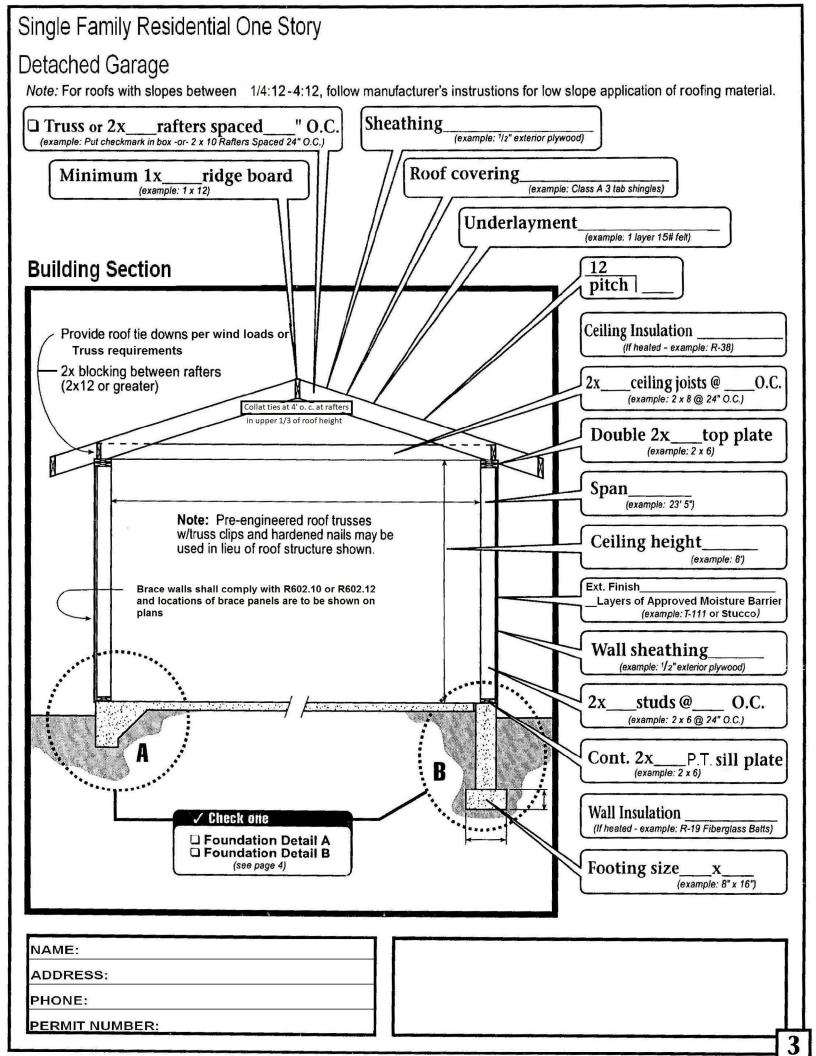
ADDRESS: PHONE:

PERMIT NUMBER:

- **1.** Fill in the blanks on pages 2 and 3 with dimensions and materials which will be used to build the structure. Please print legibly.
- 2. Indicate in the check boxes on page 3 which detail from page 4 will be used.

Note: Heated garages may require special provisions.

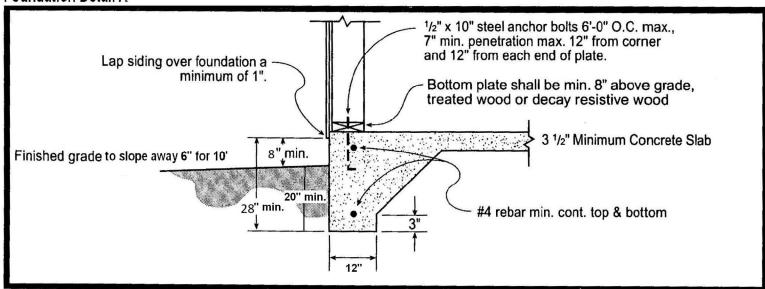




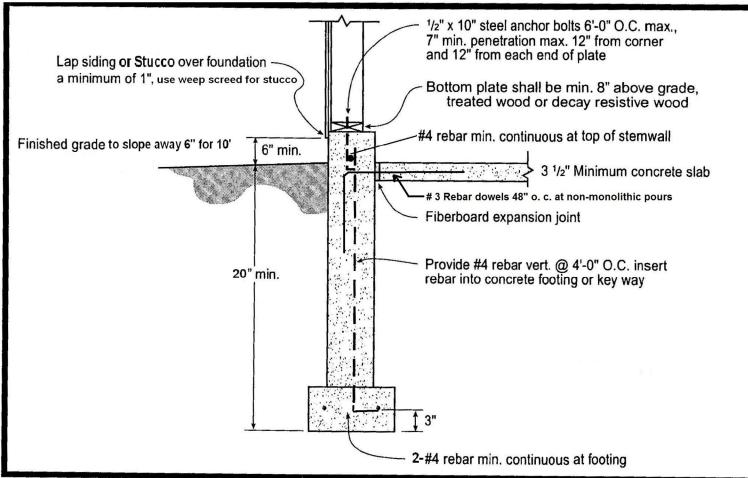
Single Family Residential One Story

Detached Garage

Foundation Detail A



Foundation Detail B



NAME:	
ADDRESS:	
PHONE:	
PERMIT NUMBER:	